ILLUSTRATED PARTS LIST

MODEL NAME	SERIAL NUMBER PREFIX	MODEL
MAC 4600	11-	600465-00
MAC 4600	11-	600465-01
MAC 4600	11-	600465-02
MAC 4600	11-	600465-07
MAC 4600	11-	600465-09
MAC 4600	11-	600465-12
MAC 4900	11-	600498-01
MAC 4900	11-	600498-02
MAC 4900	11-	600498-03
MAC 4900	11-	600498-08
MAC 4900	11-	600498-13
PRO-MAC 4700	11-	600465-03
PRO-MAC 5000	11-	600498-04
SILVER EAGLE 2818	11-	600465-08
SILVER EAGLE 3020	11-	600498-09

MAC

PRO-MAC

SILVER EAGLE

GASOLINE-POWERED

CHAIN SAWS

McCulloch products are identified by a model number (in this instance 600465, etc) followed by a suffix number (00, etc.). Suffix numbers denote variations in parts or assemblies used in the manufacture of this product.

Illustrated Parts Lists (IPLs) contain a PART NUMBER, DESCRIPTION, UNITS per assembly and STOCKING CODE for each part.


Stocking Codes are:

- A- Dealer stocked. Fast to medium moving part.
- B- Distributor stocked. Medium to slow moving part.
- C- Factory stocked. Slow moving part.
- T- Indicates a McCulloch service tool.

NOTE: The following explains symbols/footnotes in this IPL:

- () A dash preceding a PART NUMBER indicates that it is a new part number, different from the one listed in the previous IPL for this unit.
- (.) One or more dots (. Spring, Starter) preceding a part DESCRIPTION indicates the part is included in the kit or assembly described directly above the dot(s).
- (---) If four dashes appear in place of a PART NUMBER, the part is not available individually but is included in the next higher assembly or subassembly.
- ① ② Circled numbers preceding a DESCRIPTION footnote the part or assembly to additional information on the page.
- (*) An asterisk draws attention to general information.

The policy of McCulloch Corporation is one of continual improvement in design, manufacturing and engineering advancement wherever possible to assure still finer power tools. Hence, specifications, equipment colors, design and manufacturer's suggested list prices are subject to change without notice. McCulloch Corporation reserves the right to make such changes without prior notification or obligation to backfit or supply backfit components for units previously shipped from the factory.



CONTENTS

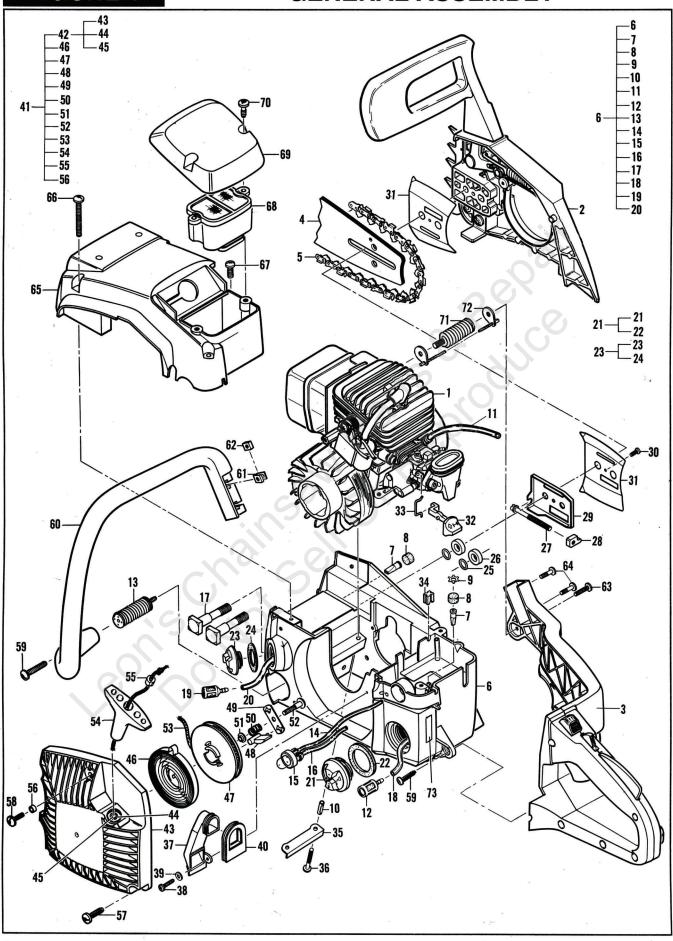
												ł	'ΑG
FIGURE 1	General Assembly												2
FIGURE 2	Chain Brake Assembly												3
FIGURE 3	Engine Assembly												4
FIGURE 4	Rear Handle Assembly												6
FIGURE 5	Carburetor Assembly .												7
	Specifications & Service												

NOVEMBER 1994



P.O. Box 11990 Tucson, Arizona 85734

GENERAL ASSEMBLY



GENERAL ASSEMBLY

ITEM NO.	STK. CODE	PART NUMBER		DESCRIPTION	UNITS PER ASY.	ITEM NO.	STK. CODE	PART NUMBER	DESCRIPTION	UNITS PER ASY.
1		Figure 3		Engine Assembly		40	С	322666	Boot, Intake	1
2		Figure 2		Chain Brake Assembly		41	Č	300226	①② Starter Assembly (Yellow)	1
3		Figure 4		Rear Handle Assembly		42	Č	301914	. Housing/Rope Guide Ass	embly 1
		Figure 6		Bar			Č	301679	③ Starter Assembly (Grey)	1
5		Figure 6		Chain			Č	301915	. Housing/Rope Guide Ass	embly 1
6	С	300730	1	Fuel/Oil Tank Assembly (BI	ack) 1	43			Housing, Starter (Yellow	
	C	301600	2	Fuel/Oil Tank Assembly (Gi	rey) 1				Housing, Starter (Grey)	´ 1
7	Α	322199		. Valve, Duckbill	2	44		2	Rope Guide	1
8	Α	300259		. Filter, Foam	2	45			Tube, Rope Guide	1
9	C	322859		. Retainer, Vent	1	46	Α	300475	. Spring, Starter Rewind	1
10	В	322883		. Spacer	4	47	В	300228	. Pulley, Starter	1
11	В	322647		. Hose, Pulse	1	48	C	300229	. Pawl, Starter	2
12	Α	300869		. Filter, Fuel	1	49	Α	300230	. Plate, Starter	1
13	Α	301417		. Isolator Assembly, Handle	1	50	C	300231	. Spring, Friction	1
14	Α	322860		. Hose, Fuel	1	51	В	300232	. Spacer, Starter	1
15	Α	224242-02		. Primer, Remote	1	52	C	300233	. Screw, Shoulder	_ 1
16	Α	322861		. Hose, Primer	1	53	Α	300234	. Rope, Starter	1
17	C	111107		. Bolt, Bar 5/16-18, Shoulde	er 2	54	Α	87851	. Handle, Starter	1
18	C	218480		. Hose, Fuel/Oil	1	55	Α	223944	. Bushing, Starter	1
19	A	225062		. Pickup, Oil	1	56	Α	111157	. Spacer, 10 x .135	1
20	В	322867		. Hose, Oil	1	57	C	111111	Screw, 10-14 x .625 Torx	3
21	В	301112		Fuel Cap Assembly	1	58	Α	217935	Screw, 10-24 x .5 Torx	1
22	C	322742		. Gasket, Fuel Cap	1	59	В	111068	Screw, 10-14 x 1.38 Torx	1
23	A	300917		Oil Cap Assembly	1	60	C	322671	Handle, Front	1
24	В	322863		. Gasket, Oil Cap	1	61	Α	300292	Retainer, Nut	2
25	Α	111142		O-Ring, .013	2	62	Α	218005	Nut, Square 10-24	2
26	A	322658		Washer, Bar Bolt	2	63	C	111117	Screw, 10-14 x 1 Plastite	1
27	A	322634		Screw, Bar Adjusting	1	64	C	300296	Screw, 10-24 x .5 Pn Hd T	
28	A	322646		Nut, Bar Adjusting	1	65	C	301419	①③ Top Cover Assembly (Black)	
29	C	322873		Plate, Bar	1		C	301602	② Top Cover Assembly (Grey	y) 1
30	C	111143		Screw, 6-19 x .375	1	66	C	111110	Screw, 10-14 x 2	2
31	C	301612		Plate, Bar Guide	. 2	67	C	111109	Screw, 10-14 Torx Head	1
32	C	322880		Lever, Choke	1	68	Α	300922	Air Cleaner Assembly	1
33	В	300728		Rod, Choke	1 <	69	С	322659	①③ Cover, Air Cleaner (Black)	1
34	C	323339		Plug, Pulse Hose	1		Α	323333	② Cover, Air Cleaner (Grey)	1
35	C	301615	_	Plate, Flange	2	70	Α	111099	Screw, 10-24 x .625 Pn Ho	dTx 2
36	A	217937	4	Screw, 10-24 x 1 Torx	4	71	C	301416	Isolator Assembly	1
37	Ç	322665		Precleaner Assembly	1	72	C	323344	Safety Cable Assembly	1
38	A	223357		Screw, 8-16 Plastite		73	C	46755-29	Label, Choke	1
39	В	105976		Washer, #8 Plain	- · / F 1		COOLCE	••	@0 T Obt D 0	

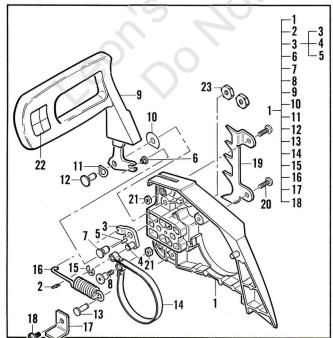
① 11600465-00 11600465-01 11600465-02 11600465-07 11600465-09

11600465-12

See Torque Chart on Page 8.

FIGURE 2

CHAIN BRAKE ASSEMBLY



NO.	STK. CODE	PART NUMBER	UNIT DESCRIPTION	S PER ASY.
1	Α	300723	Chain Brake Assembly (Yellow)	1
	C	301680		1
2	C	110737	. Clip, 'U'	1
3			. Latch Assembly, Chain Brake	1
4			Pin, Brake Band	1
5			Pin, Latch	1
6			. Slider	1
7			. Pivot, Latch	1
8	С	322886	. Screw, Band Anchor	1
9			. Flag, Brake	1
10			. Washer, 'D'	1
11			. Washer, Spring	1
12			. Lever Pivot	1
13			. Pin, Spring Hook	1
14	C	323537	. Band, Brake	1
15	C	218079	. Ring, Retaining	1
16	C B B	217440	. Spring, Chain Brake	1
17	В	218641	. Stop, Chain	1
18	В	219195	. Screw, TR 10-24 x .5 SL	1
19	. B	301614	Spike	1
20	C	111169	Screw, 10-24 x .375	2
21	A	218315	Nut, 10-24	2 2 1
22	В	219058	Label, Safety	
23	Α	322885	Nut, Bar 5/16-18	2
A 110	00465 00	11600465	07 11600400 02 @ 11600/	165 00

① 11600465-00 11600465-01 11600465-02 11600465-03

11600465-07 11600465-09 11600465-12 11600498-01 11600498-02

11600498-03 11600498-04 11600498-08 11600498-13

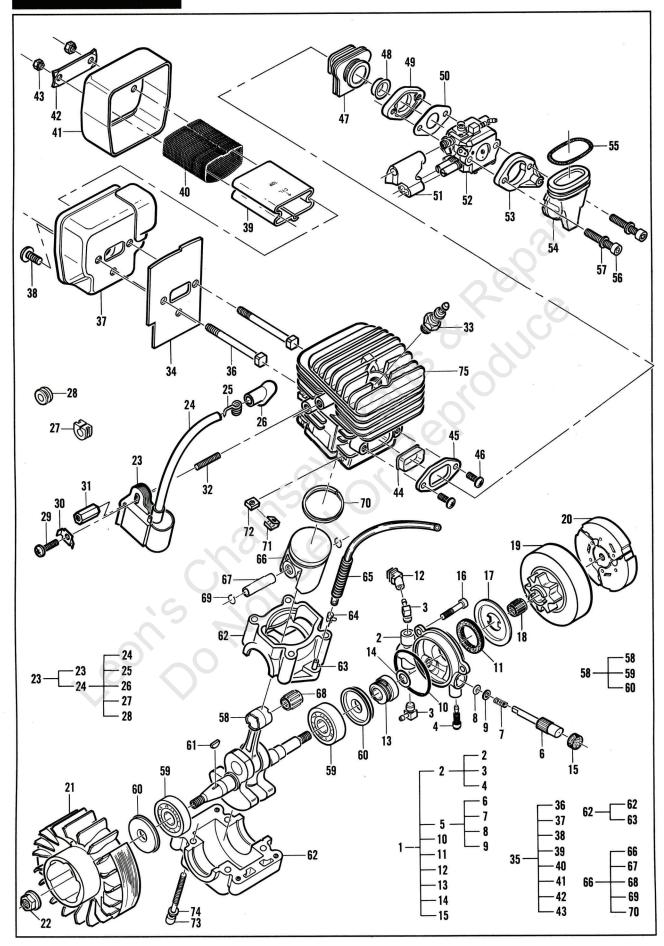
② 11600465-08 11600498-09

¹¹⁶⁰⁰⁴⁹⁸⁻⁰¹ 11600498-02 11600498-03 11600498-08 11600498-13

^{@ 11600465-03}

¹¹⁶⁰⁰⁴⁹⁸⁻⁰⁴ ③ 11600465-08 11600498-09

ENGINE ASSEMBLY



ENGINE ASSEMBLY

				1	
ITEM NO.	STK. CODE	PART NUMBER	D	ESCRIPTION	UNITS PER ASY.
			D		ASY. 1 1 2 1 1 1 1 1 1 1 1 1 1 1 1 1 1 1 1
21 22 23 24 25 26 27	A A B A A A A	322848 110961 301759 223884 102556 95266 215533-01	6	Flywheel Nut, Hex 5/16-24 Ignition Assembly . Kit, Spark Plug Wire Connector, Spark Boot, Spark Plug Grommet, H/T Lead	1 1 1 1 1 1 1
28 29	A	110995 217936	6	Grommet, S/Plug Wire Screw, TR 10-24 x .75 Torx	1
30 31 32	C A B	322881 322854 322855	6	Contact, Ground Spacer, Nut 10-24 x .834 Stud, 10-24 x 1.105	1 1 1
33	A B	62345 93018	(1)(6) (2)(6)	Spark Plug, DJ8J Spark Plug, RDJ8J	1
34 35 36 37	A B C C C C	322853 300923 300720 301607		Baffle, Muffler (Gasket) Muffler Assembly . Screw, Muffler . Body Assembly, Muffler	1 1 2 1
38 39	A C	217935 300718	6	. Screw, TR 10-24 x .5 Torx . Baffle, Muffler	

NO.	STK. CODE	PART NUMBER		DESCRIPTION	PER ASY.
40	В	300719		. Screen, Spark Arrester	1
41	C	301608		. Body, Muffler, Outer	1
42	В	301609		. Lock Plate	1
43	Α	216682	6	. Nut, Hex, Lock 10-24	2
44	С	322655		Eyelet, Boot	1
45	С	322649		Flange, Boot	1
46	ACCBCCCAC	219881	6	Screw, 10-24 x .62 Tr Hd Tx	1 2 1 1 2
47	C	322648		Boot, Carburetor	1
48	С	322656		Eyelet, Carburetor	1
49	С	322650		Flange, Carburetor	. 1
50	Α	323536		Gasket, Carburetor	1
51	С	322879		Boot, Carburetor Adjustment	1
52		Figure 5		Carburetor Assembly	1
53	С	322652		Bracket, Carburetor	1
54	С	322653		Boot, Intake	1
55	C	322654		Spring, Garter	1
56	C	111105	6	Screw, 10-24 (Carb. Clamp)	2
57	Α	216635		Washer, Pl .203 ID	2
58	CCCCACCA	301917		C'shaft/Con. Rod/Bearing Assembly	2 2 1 1
59	С	215946		. Bearing, Ball	2
60		300222		. Seal, Crankshaft	2
61	Α	102164		Key, WDF #206	1
62	C	301925		Crankcase/Fitting Assembly	1
63	C	322882		. Fitting, Pulse Line	1
64	С	323395-01		Clamp, Wire, Hose 1/4"	1
65	В	323433		Conduit, Flex	1
66	ACCCBCCC	301920	3	Piston Assembly, 46cc	1
	С	301921	4	Piston Assembly, 49cc	1
67	С	215836		. Pin, Piston	1
68	C	215837		. Bearing, Piston Pin	1 2 1
69	A C	215876		. Ring, Retaining	2
70	C	301919	3	. Ring, Piston, 46cc	
	C	301918	4	. Ring, Piston, 49cc	- 1
71	Α	300292		Retainer, Nut	1 4 4 4
72	A	218005		Nut, Square 10-24	4
73	C	111095	6	Screw, 10-24 x 2.75 Torx	4
74	Α	216683	100	Washer, Special #10	4
75	C	301922	3	Cylinder, 46cc	1
L	С	301923	4	Cylinder, 49cc	1

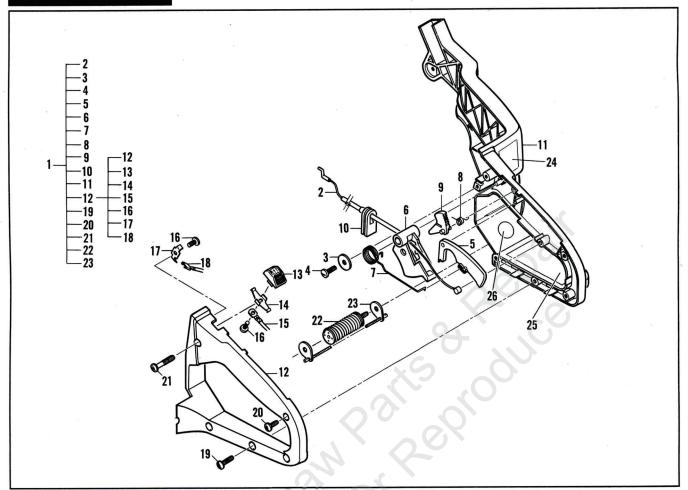
11600465-00 11600465-01 11600465-02 11600465-03 11600465-07 11600465-07 11600498-01 11600498-02 11600498-03 11600498-04

② 11600465-09 11600465-12 11600498-13 ③ 11600465-00 11600465-01 11600465-02 11600465-03 11600465-07 11600465-08 11600465-09 11600465-12 4 11600498-01 11600498-02 11600498-02 11600498-04 11600498-08 11600498-09 11600498-13

⑤Not used

©See Torque Chart on Page 8.

REAR HANDLE ASSEMBLY

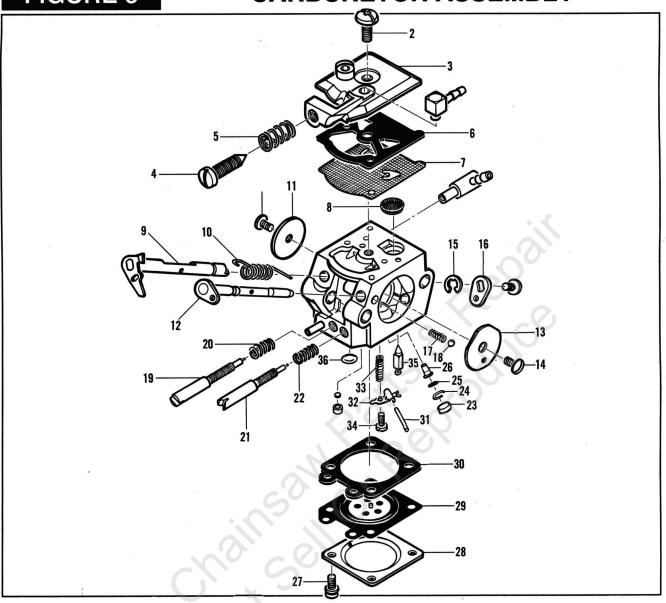


ITEM NO.	STK.	PART NUMBER	DESCRIPTION	UNITS PER ASY.
NO.	CODE	HOMBER	DESCRIPTION	A01.
	•	001010	Llandle/Trigger Assembly	4
1,	Ç	301916	Handle/Trigger Assembly	
2	A	300727	. Cable, Throttle	
3	Α	300297	. Washer, .19 JD x .68 OD	
4	Α	111180	. Screw, 8-16 x .5 Torx	1
5	C	322870	. Release, Trigger	1
6	A A C C	322869	. Trigger	1
7	Ā	322875	. Spring, Trigger	1
8	Ĉ	322876	. Spring, High Idle	1
۱ŏ	A C C	322874	. Latch, High Idle	í
10		322878	. Grommet, Throttle	i
111	C	322670	. Frame, Rear	1
The state of the s	Č		. Cover Assembly, Handle	4
12		301397	. Cover Assembly, namine	1
13	В	224245	Button, Stop Switch	1
14	В	62451	Contact, Ignition Switch	1
15	В	322851	Wire Assembly	1
16	В	111069	Screw, 8-16 x .375 Plastit	e 2
17	Č	322881	Contact, Ground	1
18	Ă	322852	Wire, Ground Assembly	i

ITEM NO.	STK. CODE	PART NUMBER	UNITS DESCRIPTION	SPER ASY.
19	Α	111113	. Screw, Rear Frame Cover	3
20	Α	111180	. Screw, 8-16 x .5 Torx	1
21	Α	300299	. Screw, 8-16 x 1 Torx Plastite	- 1
22	Α	301417	. Isolator Assembly, Handle	1
23	С	323344	. Safety Cable Assembly	1
24	C	46754-89	① Label, ANSI (Eng/Fr)	1
	C	46755-10	3 Label, ANSI (Tri-lingual)	1
	С	46755-07	Label ANSI (Eng/Span)	1
25	С	46752-21	 Label, Start Instructions (Eng/Sp) 	1
	C	46753-74	①②③Label, Start Inst.(Eng/Fr)	1
26	С	322386	34 Label, UL Listing	- 1

① 11600465-09	4 11600465-00	11600498-01
@ 11600465-12	11600465-01	11600498-02
11600498-13	11600465-02	11600498-03
③ 11600465-03	11600465-07	11600498-08
11600498-04	11600465-08	11600498-09

CARBURETOR ASSEMBLY



NO.	STK. CODE	PART NUMBER	DESCRIPTION	UNITS PER ASY.
1	В	322657-02	Carburetor Assembly (WT334)	1
2			. Screw, Pump Cover . Cover, Fuel Pump	4
2 3 4 5 6 7			. Screw, Idle Adjustment	i
5			. Spring	1
6		02	. Gasket, Fuel Pump	1
		02	. Diaphragm, Fuel Pump	1
8 9		•	. Screen, Fuel Inlet	1
		•	. Shaft Assembly, Throttle	1
10		0	. Spring, Throttle Return . Shutter, Throttle	- 1
12			. Shaft Assembly, Choke	i
13			. Shutter, Choke	i
14		①	. Screw, Shutter	2
15			. Ring, Shaft Retainer	1
16			. Lever, Throttle	1
17			. Spring, Choke Friction	1
18			. Ball, Choke Friction	1

ITEM NO.	STK. CODE	PART NUMBER	DESCRIPTION	UNITS PER ASY.
19	-	1	. Needle, Idle	1
20		①	. Spring, Idle Needle	1
21		① ①	. Needle, High	1
22		1	. Spring, High Needle	1
23		1	. Plug	1
24		①	. Ring, Screen Retainer	1
25		①	. Screen, Check Valve	1
26			. Seat Assembly, Check Valve	1
27		①	. Screw, Metering Cover	4
28			. Cover, Metering Diaphragm	- 1
29		12	. Diaphragm Assembly, Metering	1
30		02	. Gasket, Metering Diaphragm	1
31			. Pin, Metering Lever	1
32		1	. Lever, Metering	1
33		(1) (1) (1) (2)	. Spring, Metering Lever	1
34		①	. Screw, Metering Lever Pin	1
35		①	. Valve, Inlet Needle	1
36		①	. Plug, Welch	1

NOTE:

Items are shown for identification and disassembly purposes only. Components are not available separately unless a part number is listed before the part description.

① B 323673 ② B 323674 Kit, Major Repair (A1120-WT) Kit, Gasket/Diaphragm (B1109-WT)

BAF	RAND	CHAIN	INFORMA	TION

BAR			CHAIN		
LENGTH	BAR TYPE	PART NUMBER	TYPE	LENGTH / DRIVE LINKS	PART NUMBER
16"		323219-33		16" / 66	323218-33
18"	Sprocket Tip	323215-33	PMR320GLX	18" / 72	323214-33
20"		323217-33		20" / 78	323216-33

SPECIFICATIONS

ENGINE TYPE 2 Cycle, Air C	Cooled AIR GAP 0.012016in. (.34mm)
DISPLACEMENT 46cc (2.8 ci)	SPARK PLUG GAP 0.025 in. (0.635mm)
	CARBURETOR Walbro WT334
BORE (46cc) 1.69 in. (43mi	m) IGNITION Electronic
(49cc) 1.74 in. (44mi	m) TRANSMISSION Centrifugal Clutch
STROKE (46cc) 1.26 in. (32mi	m) DRY WEIGHT (PUO)
(49cc) 1.26 in. (32mi	m) FUEL MIX 40:1
CYLINDER Hard Chrome	Bore FUEL CAPACITY
PISTON Aluminum	OIL CAPACITY
OIL PUMP Automatic, G	ear-driven STARTER ROPE LENGTH 41 in. (104cm)
MAXIMUM RPM (w/bar & chain) 11,500	CLUTCH ENGAGEMENT SPEED 3500-3800 RPM
	the state of the s

TORQUE VALUES

DESCRIPTION	Crankcase to Fuel/Oil Tank	Flywheel Nut	Ignition Screw	Ignition Spacer Nut	Spark Plug	Muffler Body to Cylinder	Muffler Nuts	Carburetor Boot Flange	Carburetor Flange	Crankcase to Cylinder
FASTENER P/N	217937	110961	217936	322854	62345/93018	217935	216682	219881	111105	111095
FIGURE/ITEM	1/36	3/22	3/29	3/31	3/33	3/38	3/43	3/46	3/56	3/73
TORQUE (lbs./in.)	55-60	175-185	45-50	45-50	110-120	45-50	50-55	45-50	25-30	70-80
LOCTITE	262	242	242	242		262	Permatex [®] 133A*	262	242	262

*Anti-seize compound

	LOCTITE KIT	SERVIC	SERVICE TOOLS			
PART NUMBER	DESCRIPTION	PART NUMBER	DESCRIPTION			
322235	LOCTITE KIT	215432	PRESSURE TEST TOOL			
322236	. RETAINING COMPOUND 620 (10 ml)	91424	TACHOMETER			
322237	. THREAD LOCKER 242 (10 ml)	323330	IGNITION TESTER			
322238	. GASKET ELIMINATOR 518 (50 ml)	217720	TORX DRIVE SET			
322239	. BLACK MAX ADHESIVE 380 (1 oz)	222785	T-25 TORX DRIVE 3.5"			
		111124	T-27 TORX DRIVE 3.5"			

FOR WARRANTY OR SERVICE, CONTACT THE NEAREST McCULLOCH AUTHORIZED SERVICE CENTER LISTED UNDER "SAWS" IN YOUR TELEPHONE DIRECTORY YELLOW PAGES.

IF FURTHER ASSISTANCE IS REQUIRED,

CALL THIS TOLL-FREE HOT LINE.

PLEASE REFERENCE YOUR MODEL AND SERIAL NUMBER.

1-800-423-6302

IN ARIZONA:

1-800-221-6507

M-F 6:00 AM - 4:30 PM (MST)