### NEW HOMELITE

**CONVERTIBLE DRIVE CHAIN SAW** 




Like having Two Chain Saws in one!




## New Homelite



### The Amazing New Farm is from Direct to Gear Drive



### Saw that Easily Converts in Just 9 Minutes!



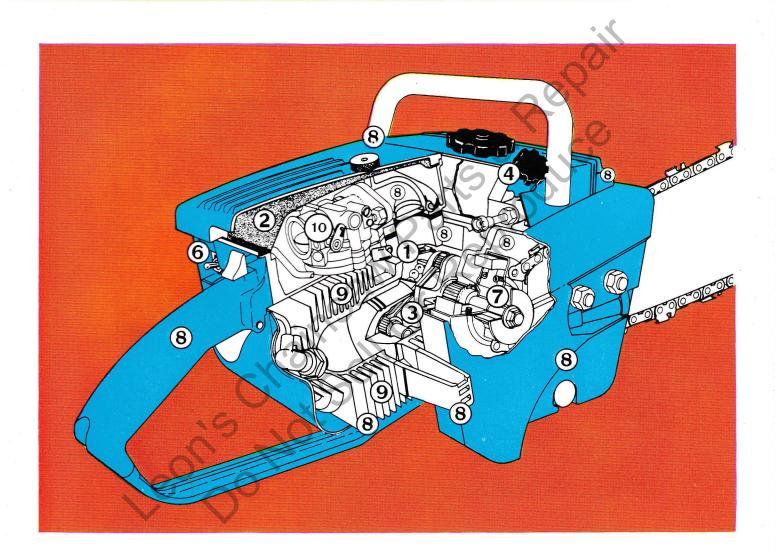
#### This is how you get two Chain Saws out of one!

You buy a Direct Drive C-5. It gives you the basic unit packed with the features that have made Homelite "first with the pros." With the Direct Drive C-5, you've got the speed, the power, the dependability . . . everything you need for most jobs.

But what about the cutting job that is real rugged . . . how do you get the extra lugging power that

you need? With the new C-5 it is simple. You buy Homelite's exclusive conversion unit, attach it in just 9 minutes and you've got a Gear Drive saw with all the lugging power for your toughest cutting jobs. And that's why we say Homelite's new C-5 CONVERTIBLE DRIVE is "Like having two chain saws in one."

# You're looking at a dozen good reasons why the Homelite C-5 is your Best Buy in Chain Saws today!



- Weather-proof Ignition system has high-voltage output magneto that gives you instant starting in all seasons, all climates.
- Oversized air filter, located in cleanest location with protection from rain and snow, assures long operating time between cleanings. When dirty, it can be easily cleaned and re-used many times.
- 3. Homelite's famous short-stroke engine delivers unfailing power.
- New, Oil Reservoir with side-mounted opening is easy to fill, less apt to spill.

- New, narrow, compact design is balanced for easy cutting and easy handling.
- New, safety-proved Ignition Switch is protected but instantly accessible, takes only a flick of the thumb to operate.
- New, husky Crankshaft is of rugged, balanced design for maximum possible life.
- 8. Rugged die-cast unit gets maximum strength from cast-in structural members . . . stands up under the worst kind of abuse.

- 9. Unobstructed flow of cooling air to cylinder assures long engine life.
- New Butterfly Choke, identical with those on top professional saws, gives complete control, added assurance of instant all-weather starting.
- 11. All-position cutting is easy with a C-5.
- 12. Trees and stumps can be cut flush with the ground.

HOMELITE ATEXTROIN

RIVERDALE AVENUE, PORT Chester, New York

#### New Homelite C-5 gives you Direct Drive Speed or quickly converts to Gear Drive Power to do every farm cutting job



Pruning and Trimming. For orchards or shade trees, the lightweight C-5 provides power and reach to make cut with ease.



Removing Dead Trees. You'll find that the Convertible Drive C-5 is the ideal saw to cut down and cut up dead trees on the farm.



Repairing Storm Damage. Another important use for your C-5 — the speedy removal of trees damaged by storms or disease.



Cutting Firewood. With a C-5 you can cut more firewood in an hour than two men can cut with a hand saw all day long.



**Cutting for Cash.** You'll find that with the versatile C-5 you can make good money by harvesting trees as a cash crop.



Clearing for Building or Campsites. The C-5 lets you cut flush with the ground. Eliminates ugly stumps. Is easy to carry.



Cutting Fence Posts. Here again the C-5 has all the speed and power you need to do this important, money-saving farm job.



Building Cabin or Shelter. You'll cut lumber for cabin or shelter in much less time, and with much less effort with your C-5.

Homelite has a Complete Line of Chain Saws for Every Cutting Need!

#### HOMELITE

Atextron



Riverdale Avenue, Port Chester, New York